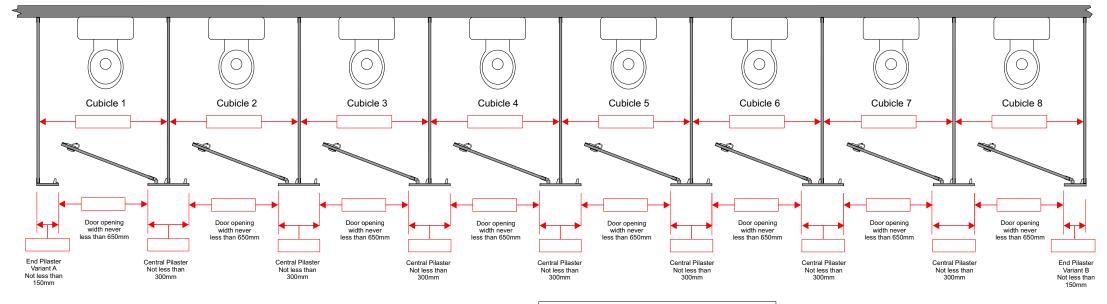
S C h i e Alu Cubicle Plan

Range of 8 Cubicles

"Island" Configuration.



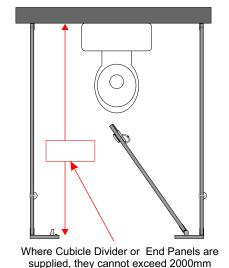


To ensure that the supplied kits fit neatly and accurately between the walls and to allow for any vertical deviation between the wall surfaces, please provide the horizontal distance between the walls at the three heights indicated, i.e. 150mm, 1000mm and 2000mm from the floor level.

The cubicle dimensions have been calculated based on the information provided to us. No liability can be accepted by Excel Industries for any inaccurate information provided.

Panel Finishes Door and Filler Panel Divider Panel

Dimension Plan approved and accepted by for and on behalf of Date Form Alu Island 8



Schiller is a division of:

Tel:

Fax:

Web

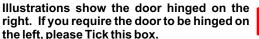
Email

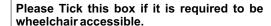
Excel Industries Coolmine Industrial Estate Clonsilla Road Dublin 15

Note that cubicles are always numbered from left to right.

When submitting your order, please fill in this form as completely as possible by inserting the required dimensions in the appropriate boxes. We will use it to fabricate to your requirements and return a copy to you as well as detailed installation instructions when your order is delivered.

Standard cubicles are 2070mm			
high. If you require a different			
height please state the dimension			
in this box.			





If you require a "cut away" do children's use, please Tick this box

or	for	

mm

++353 (0) 1 8118701 ++353 (0) 1 8118785 sales@excel-industries.com www.excel-industries.com

