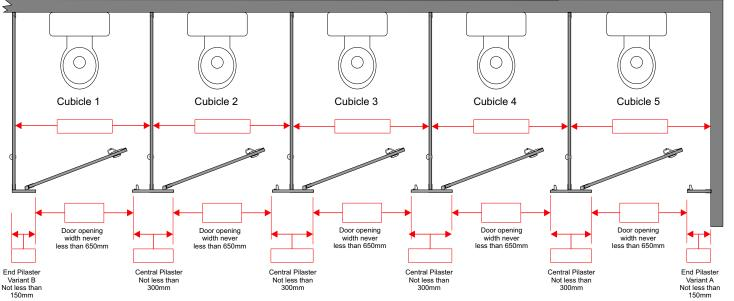
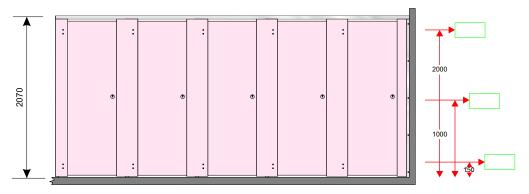
Schiler Alu Cubicle Plan

## Range of 5 Cubicles

"Right Corner" Configuration.

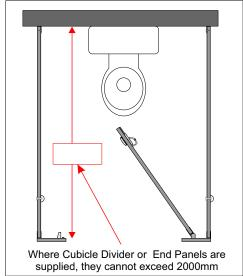




To ensure that the supplied kits fit neatly and accurately between the walls and to allow for any vertical deviation between the wall surfaces, please provide the horizontal distance between the walls at the three heights indicated, i.e. 150mm, 1000mm and 2000mm from the floor level.

The cubicle dimensions have been calculated based on the information provided to us. No liability can be accepted by Excel Industries for any inaccurate information provided.

## Panel Finishes Door and Filler Panel ...... Divider Panel ...... Date ...... Dimension Plan approved and accepted by for and on behalf of Date ...... Form Alu Right Corner 5



## Schiller is a division of:

Excel Industries Coolmine Industrial Estate Clonsilla Road Dublin 15

## Note that cubicles are always numbered from left to right.

When submitting your order, please fill in this form as completely as possible by inserting the required dimensions in the appropriate boxes. We will use it to fabricate to your requirements and return a copy to you as well as detailed installation instructions when your order is delivered.

Standard cubicles are 2070mm		
high. If you require a different		
height please state the dimension		
in this box.		

mm
----

Illustrations show the door hinged on the right. If you require the door to be hinged on the left, please Tick this box.

uie	
d on	

Please Tick this box if it is required to be wheelchair accessible.



If you require a "cut away" door for children's use, please Tick this box



Tel: ++353 (0) 1 8118701 Fax: ++353 (0) 1 8118785 Email sales@excel-industries.com Web www.excel-industries.com

