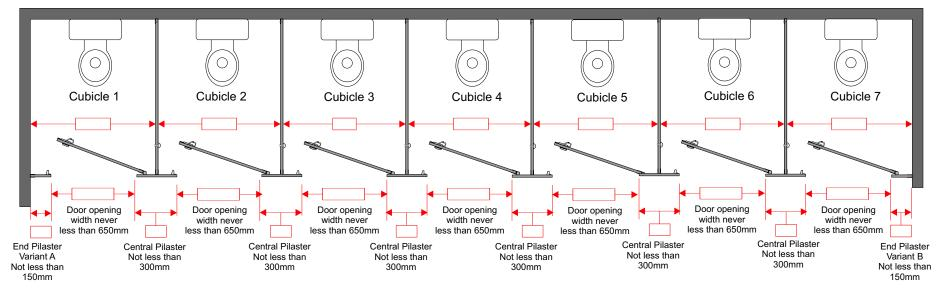
# schiller

### **Alu Cubicle Plan**

## Range of 7 Cubicles

"Between Walls" Configuration.

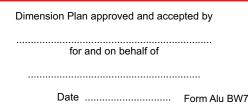


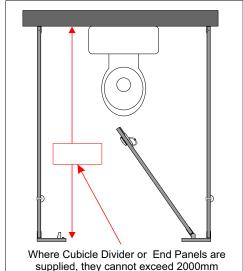


To ensure that the supplied kits fit neatly and accurately between the walls and to allow for any vertical deviation between the wall surfaces, please provide the horizontal distance between the walls at the three heights indicated, i.e. 150mm, 1000mm and 2000mm from the floor level.

The cubicle dimensions have been calculated based on the information provided to us. No liability can be accepted by Excel Industries for any inaccurate information provided.

# Panel Finishes Door and Filler Panel ...... Divider Panel .....





#### Schiller is a division of:

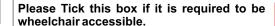
Excel Industries Coolmine Industrial Estate Clonsilla Road Dublin 15

## Note that cubicles are always numbered from left to right.

When submitting your order, please fill in this form as completely as possible by inserting the required dimensions in the appropriate boxes. We will use it to fabricate to your requirements and return a copy to you as well as detailed installation instructions when your order is delivered.

Standard cubicles are 2070mm
high. If you require a different
height please state the dimension
in this box.

llustrations	show	the	door	hinged	on the
ight. If you i	require	the	door	to be hin	iged on
he left, pleas	e Tick	this	box.		_



lf	you	require	а	"cut	away"	door	for	
ch	ildrer	ı's use. pl	eas	se Tick	this box	<b>(</b>		

	children's use, please Tick this box
•	

Tel: ++353 (0) 1 8118701 Fax: ++353 (0) 1 8118785 Email sales@excel-industries.com Web www.excel-industries.com



mm